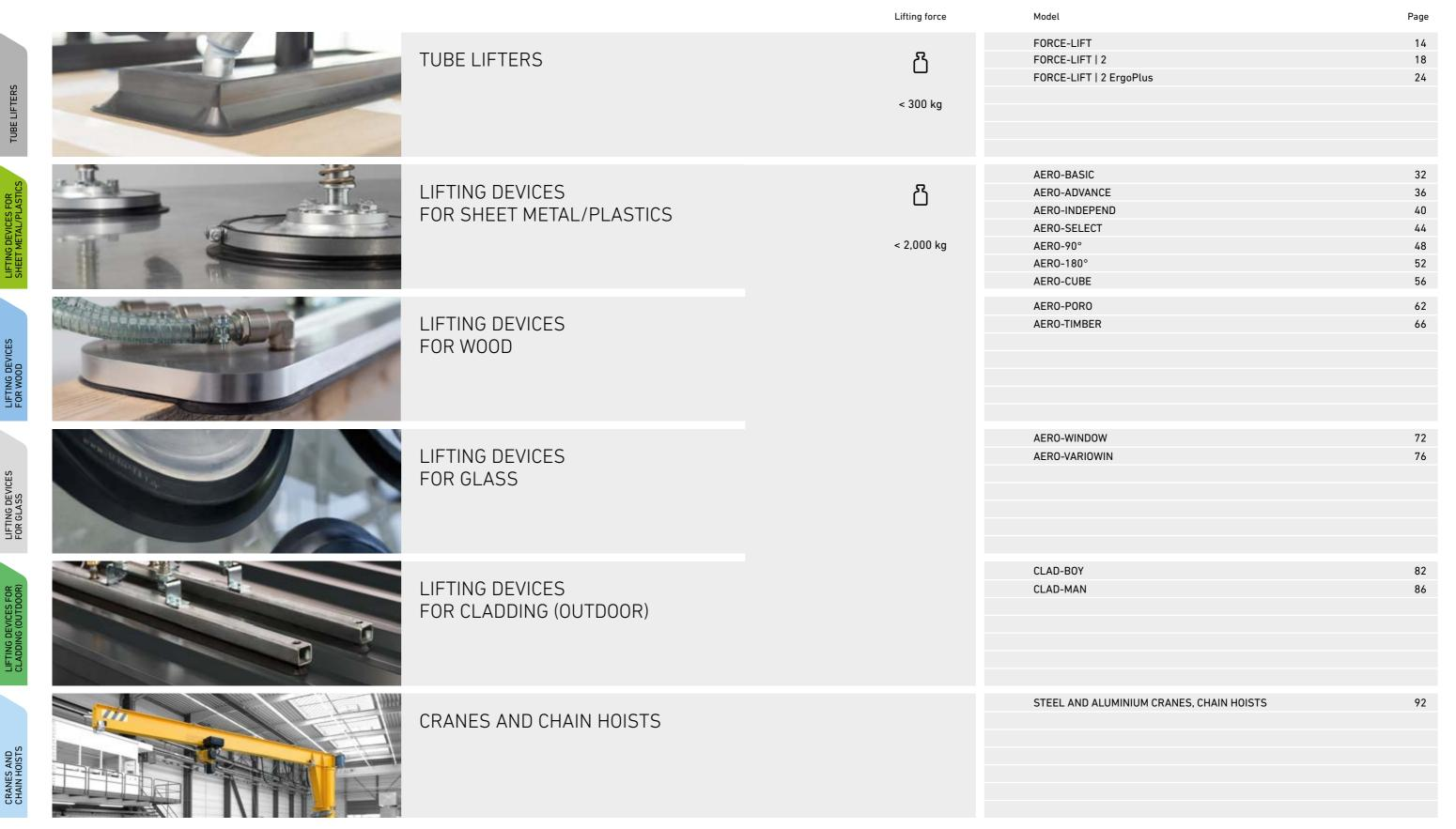




# Standard products

About us 10 Product selection guide Contact



### **ABOUT US**

# Success is an attitude

Progress means always crossing boundaries. This requires courage, openness, skill and passion. Welcome to AERO-LIFT. We invent, develop and distribute handling solutions with vacuum technology. We combine various technologies to create user-orientated system solutions - making the work of people in industry, logistics and trade more efficient and ergonomic, while also saving materials.

With vacuum lifting technology from AERO-LIFT, heavy, unwieldy loads can be moved easily and safely. Our intelligent solutions increase productivity, reduce costs and prevent sickness-related absences. Our aim is to make work easier for people and companies. To this end, we have been developing ever better solutions for years and boldly taking on new challenges. For us, boundaries are there to be overcome. AERO-LIFT - moving limits.





### Courage

If we believe that we can get our customers ahead with an innovation, we will pursue it with determination. After all, it is only possible to create ground-breaking solutions if you have the courage to cross boundaries and not only to think "outside the box", but also to take action.

### Vision

We live for our customers and state-ofthe-art technology. If we can move both of these forward with our innovations, this will also lead to our success and future security.

### **Partnership**

We are customer-focussed and take a solution-oriented approach based on partnerships. Providing a full-service package of advice, planning, implementation and support is a matter of course for us.

For all our progress, we are old-fashioned in one respect – for us, our handshake is binding. We mean what we say, and we keep the promises that we make.

### Safety

The safety of our systems is always our top priority. Strict quality controls and the continuous development of innovative safety features ensure that we meet this objective.

### Reliability

You can rely on that the fact that we will always act as we expect others to - with openness, transparency, honesty and reliability.

### Problem solver

We take the greatest pleasure in being presented with an "unsolvable" challenge. As has often been the case, this only spurs us on even more to find a solution.

### Regional approach

We come from the land of inventors. As an owner-managed family business, we are rooted in our traditions - even though we now have international operations.



moving limits

# Just three of many good reasons to choose us

Respect and responsibility are instrumental values in determining our actions. Our focus is on our customers and we can offer highly individualised solutions for highly individual problems. We are an owner-managed family business with a healthy mix of "old hands" and young colleagues. We combine experience and innovation, tradition and progress in equal measure.

Our everyday business activity involves being open to market trends and responding to them with sophisticated product innovations. With our systems, our customers have the best tools for any change in the labour market. Our highly ergonomic solutions make work considerably easier and healthier, and production processes more efficient.

# Portfolio

A comprehensive product portfolio fulfils a wide range of requirements in terms of applications and materials. For even more engineering aspects of customised special solutions that we have developed over the years are incorporated into our standard products.

# Perfectionism

We never let up and keep working on a product until it reaches the highest quality standards. Achieving perfection down to the last detail, optimising until the right solution is found, placing maximum demands on materials and workmanship - this only works if, like us, you produce everything yourself.

# Pioneer

As a technology leader, you have a great responsibility: To stay ahead, you have to keep moving forward. Thanks to our great innovation, we have been a technological pioneer in many applications for a number of years. When it comes to quality and functionality, you can play it safe with us.













"Thanks to the CLAD-BOY from AERO-LIFT, we can now lay twice the surface area in half the time – easily and safely, without any great effort."

Urs Haller, Markus Haller Zimmerei GmbH & Co. KG

"We now have a faster processing time and an improved material flow. And our employees are very satisfied because less effort is required."

Tobias Ebert, Ebert GmbH & Co. KG, Schreinerei und CNC-Technik

"We received an all-round service package from AERO-LIFT, a real feel-good package."

Volker Walz, Günther+Schramm GmbH

"If I were to take the AERO-LIFT solutions away from my employees again, there would certainly be a small revolution."

Bernd Kayser, Berghof Membrane Technology GmbH

"Thanks to the solution from AERO-LIFT, we can load and unload our laser cutting machine quickly, which, of course, really motivates our employees."

Mario Koch, KTS Technologiepark Stahl

"The number of sick days taken by our employees has decreased since we started using AERO-LIFT solutions. Everyone is more motivated and, ultimately, we are of course more effective."

Kevin Narr, Narr Isoliersysteme GmbH

moving limits



# Ambition and reality


What's the best proof of success? The reactions of customers. Every day, their feedback confirms to us that we are on the right track with our philosophy of courage, quality and innovation.

Together with our customers, we have already created countless solutions, some of which are highly customised and not standard. This has enabled us to help our customers all around the world to achieve greater efficiency, ergonomics and success. And we are rather proud of that.

# Product selection guide

	Lifting force	Vacuum lifters	Page	_	Model
Dynamic <b>TUBE LIFTERS</b> with integrated lifting gear	පි	TUBE LIFTERS	14	8	FORCE-LIFT
amic <b>TUB</b> itegrated	< 300		18	CO-	FORCE-LIFT   2
Dyn with in	kg		24		FORCE-LIFT   2 ErgoPlus
<b>TING DEVICES</b> for heavy loads and large formats	ථ	LIFTING DEVICES FOR SHEET METAL/	32	FAR.	AERO-BASIC
<b>S DEVICES</b> Is and larg	< 2,000	PLASTICS	36	TO STATE OF	AERO-ADVANCE
Strong <b>LIFTING DEVICES</b> for heavy loads and large formats	kg		40	Fig.	AERO-INDEPEND
Stro			44	198	AERO-SELECT
			48	HA	AERO-90°
			52	1	AERO-180°
			56		AERO-CUBE
		LIFTING DEVICES FOR WOOD	62	8	AERO-PORO
		TOR WOOD	66	A A	AERO-TIMBER
		LIFTING DEVICES FOR GLASS	72	C	AERO-WINDOW
		1 61( 62, 66	76	2	AERO-VARIOWIN
		LIFTING DEVICES FOR CLADDING	82		CLAD-BOY
		(OUTDOOR)	86	<b>T</b>	CLAD-MAN
		CRANES & CHAIN HOISTS	92	· · · · · · · · · · · · · · · · · · ·	

Material/lifting goods						<b>x</b> 6		ion of lift	ing good	S	
Catalogae Barels Polois bardes	base Chippers Medic	ned <sup>ts</sup> Gas <sup>t</sup>	Panels	Timbers	Sandwin	nelements Trapezoid	al Horizon	vertical vertical	gict Swivelit	nd Turning	Rotating
① 目 參 [							<u>A</u>	<b> </b>			<b>₹</b>
		<b>3</b>					<u>*</u>				
□ □ ❷ □							<u>A</u>				
	\$						<u>*</u>				
							<u> </u>				
	\$						<u> </u>				
	\$						<u>*</u>				
	\$						<u>*</u>		<b>t</b>		
	\$						<u>*</u>		<b>t</b>	$\Omega$	
	\$						<u> </u>				
							<u> </u>		<b>t</b>		
							<u> </u>				
		<b>(</b>									<b>₹</b>
		<b>(</b>									5
							<u> </u>		₹,		
							<u> </u>		<b>C</b>		



# TUBE LIFTERS

### Material/lifting goods





















Cardboard boxes

Barrels Porous panels Bags Canisters Metal sheets Plastics



- Lift heavy loads with just one hand: The FORCE-LIFT is the first one-handed tube lifter that can lift up to 75 kg.
- Intuitive functionality of the operating handle for quick familiarisation of the user. The operator can learn how to use the device within a very short time.
- Maximum flexibility and optimal adaptation to working conditions and lifting goods thanks to the modular design of the lifting unit and suction pad
- Absolute all-rounder: Whether cardboard boxes, bags, canisters or barrels – the integrated quick-change coupling and individually selectable vacuum generators mean that almost anything can be lifted with just one device.
- Extremely comprehensive equipment of the basic product including quick-change coupling, motor protection switch (protects the vacuum generator from winding damage), integrated quick-release function (uncoupling function), function for 360° horizontal rotation and 90° tilting function (to grip lifting goods vertically and move them horizontally)

- Suctioned lifting goods can be parked in different positions due to the patented valve technology
- Considerable increase in productivity and efficiency thanks to its lightness, robustness and high performance

# FORCE-LIFT

ሻ



















Further details about FORCE-LIFT



< 75 k

up to 500 picks/h

Horizontal n nick Vertical pick

al Rotating

Cardboard boxes

Material/lifting goods

els Po

Porous panels

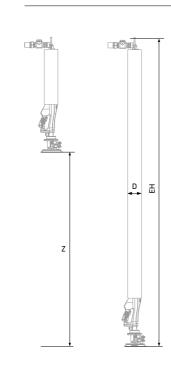
Ba

Canisters

Plastics



### **Dimension drawing**



### **Product data**

Horizontal load capacity*	Unladen weight	Lifting tube dia.	Max. stroke	Mounting height	Vacuum generator	Suction volume	Item code
		D	z	EH			
[kg]	[kg]	[mm]	[mm]	[mm]		[m <sup>3</sup> /h]	
30	6.9	100	1,300	2,270	Vacuum pump	50	FL-30-P50/100/1700
30	6.9	100	1,530	2,570	Vacuum pump	50	FL-30-P50/100/2000
30	6.9	100	1,795	2,870	Vacuum pump	50	FL-30-P50/100/2300
35	9.2	120	1,320	2,270	Vacuum pump	50	FL-35-P50/120/1700
35	9.2	120	1,550	2,570	Vacuum pump	50	FL-35-P50/120/2000
35	9.2	120	1,782	2,870	Vacuum pump	50	FL-35-P50/120/2300
45	9.2	120	1,320	2,270	Vacuum pump	80	FL-45-P80/120/1700
45	9.2	120	1,550	2,570	Vacuum pump	80	FL-45-P80/120/2000
45	9.2	120	1,782	2,870	Vacuum pump	80	FL-45-P80/120/2300
40	9.5	120	1,320	2,270	Vacuum blower	195	FL-40-SV400/120/1700
40	9.5	120	1,550	2,570	Vacuum blower	195	FL-40-SV400/120/2000
40	9.5	120	1,782	2,870	Vacuum blower	195	FL-40-SV400/120/2300
75	13.6	160	1,340	2,270	Vacuum blower	195	FL-75-SV400/160/1700
75	13.6	160	1,580	2,570	Vacuum blower	195	FL-75-SV400/160/2000
75	13.6	160	1,815	2,870	Vacuum blower	195	FL-75-SV400/160/2300

<sup>\*</sup>Depending on the configuration and porosity, the load capacity may be reduced.

### **Optional configuration / Accessories**

	Designation	Description
Ø	Sound insulation cover for pump or blower*	The sound/noise level of the vacuum generator is significantly reduced by the sound insulation cover.
Ê	Radio remote control for vacuum generator	The vacuum generator can be switched on and off via a radio remote control.
<b>&gt;</b> (	Wall bracket for vacuum generator	The vacuum generator can be mounted on the wall via a steel structure using a wall bracket.
<u>_</u> P	Magnetic parking position	Optional hook and loop strap with magnet for parking the device

<sup>\*</sup>For the 50 m³/h pump, the sound insulation cover is already included in the scope of delivery.

### **Suction feet**

Find more information at www.aero-lift.de/en

Transport g	oods	No. of suction pl.	Suction pl. dimen- sions	Unladen weight	Total height	Cross beam length	LT dia. 100 mm	LT dia. 120 mm	LT dia. 160 mm	Туре
		[pieces]	[mm]	[kg]	[mm]	[mm]				
	09		85 x 200	2.5	127	400	✓	✓	-	DSF-FL-2L/85x200/NBR-400
	1.0	2	110 x 300	3.5	136	400	✓	✓	✓	DSF-FL-2L/110x300/NBR-400
	152		Ø 160	0.8	136	-	✓	-	-	MSF-FL-1F/160/PU
$\Psi$		1	Ø 200	1.1	136	-	✓	✓	-	MSF-FL-1F/200/PU
		1	395 x 210	1.7	120	-	<b>~</b>	<b>~</b>	<b>√</b>	BSF-FL-1M/395x210/LA-KU
		1	Ø 210	1.2	32	-	✓	-	-	MSF-FL-1R/210/NBR
	(41)	1	Ø 270	1.3	40	-	✓	✓	-	MSF-FL-1R/270/NBR
$\Box$		1	Ø 186	1.2	37	-	✓	-	-	MSF-FL-1T/186/EPDM
		1	Ø 226	1.3	37	-	✓	✓	-	MSF-FL-1T/226/EPDM
	9	-	-	1.4	170	-	✓	✓	✓	HSF-FL

UBE LIFTERS

TU

# THE FORCE-LIFT | 2: ADVANTAGES



- Absolute all-rounder: Whether cardboard boxes, bags, canisters, barrels or even flat goods, such as OSB panels or steel sheets, – the integrated quick-change coupling means that almost anything can be lifted with just one device.
- Optimal safety for heavy loads of up to 300 kg as the system can be guided with both hands.
- Intuitive functionality of the operating handle for quick familiarisation of the user. The operator can learn how to use the device within a very short time.
- Maximum flexibility and optimal adaptation to working conditions and lifting goods thanks to the modular design of the lifting unit and suction pad
- Robust design: The housing combines lightness with high robustness and is therefore extremely resistant to external influences.
- Individually configurable for the respective work situation due to the different operating handle lengths


- Extremely comprehensive equipment with the basic product including quick-change coupling, motor protection switch (protects the vacuum generator from winding damage) and integrated quick-release function (uncoupling function)
- Suctioned lifting goods can be parked in different positions because of the innovative valve technology
- Considerable increase in productivity and efficiency thanks to its lightness, robustness and high performance

AERO LIFT

# FORCE-LIFT | 2







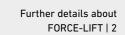














500 picks/h

Horizontal

Cardboard

Material/lifting goods

### **Dimension drawing**



### **Product data**

Horizontal oad capacity*	Lifting tube dia.	Handle length	Unladen weight	Max. stroke	Mounting height	Vacuum generator	Suction volume	Item code
	D	L G		Z	EH			
[kg]	[mm]	[mm]	[kg]	[mm]	[mm]		[m³/h]	
			14.4	1,450	2,431	Vacuum blower	195	FL2-30-25-SV400/120/20
30	120	250	14.4	1,790	2,731	Vacuum blower	195	FL2-30-25-SV400/120/23
			14.4	1,960	3,231	Vacuum blower	195	FL2-30-25-SV400/120/28
			17.3	1,450	2,431	Vacuum blower	195	FL2-60-25-SV400/160/20
		250	18.3	1,790	2,731	Vacuum blower	195	FL2-60-25-SV400/160/23
			18.3	1,960	3,231	Vacuum blower	195	FL2-60-25-SV400/160/28
	_		19.1	1,450	2,431	Vacuum blower	195	FL2-60-50-SV400/160/20
60	160	500	19.1	1,790	2,731	Vacuum blower	195	FL2-60-50-SV400/160/23
			19.1	1,960	3,231	Vacuum blower	195	FL2-60-50-SV400/160/28
	_		24	1,450	2,431	Vacuum blower	195	FL2-60-75-SV400/160/20
		750	24	1,790	2,731	Vacuum blower	195	FL2-60-75-SV400/160/23
			24	1,960	3,231	Vacuum blower	195	FL2-60-75-SV400/160/28
		252	21	1,850	2,831	Vacuum blower	195	FL2-95-25-SV400/200/24
		250	21	1,960	3,231	Vacuum blower	195	FL2-95-25-SV400/200/28
	_	FOO	21.8	1,850	2,831	Vacuum blower	195	FL2-95-50-SV400/200/24
95	200	500	21.8	1,960	3,231	Vacuum blower	195	FL2-95-50-SV400/200/28
	_	750	26.7	1,850	2,831	Vacuum blower	195	FL2-95-75-SV400/200/24
		750	26.6	1,960	3,231	Vacuum blower	195	FL2-95-75-SV400/200/28
	_	1,000	27.5	1,850	2,831	Vacuum blower	195	FL2-95-100-SV400/200/2
		250	25.4	1,200	2,831	Vacuum blower	195	FL2-235-25-SV400/300/2
225	200	500	26.2	1,200	2,831	Vacuum blower	195	FL2-235-50-SV400/300/2
235	300 -	750	31.1	1,200	2,831	Vacuum blower	195	FL2-235-75-SV400/300/2
	_	1,000	31.9	1,200	2,831	Vacuum blower	195	FL2-235-100-SV400/300/

<sup>\*</sup>Depending on the configuration and porosity, the load capacity may be reduced. The load capacity is reduced by the weight of the suction foot.

### **Optional configuration / Accessories**

	Designation	Description
Ø	Sound insulation cover for vacu- um generator	The sound/noise level of the vacuum generator is significantly reduced by the sound insulation cover.
	Radio remote control for blower	The vacuum generator can be switched on and off via a radio remote control.
<b>-</b> (	Wall bracket for vacuum generator	The vacuum generator can be mounted on the wall via a steel structure using a wall bracket.
-T-	Spring balancer	A spring balancer ensures that the system is kept in balance at all times.














up to 500 picks/h Horizontal Cardboard

Find more information at www.aero-lift.de/en

### **Suction feet**

Transport	goods	No. of suction pl.	Suction pl. dim.	Unlad. weight	Tot. height	Main cross beam leng.	Cross beam leng.	LT dia. 120 mm	LT dia. 160 mm	LT dia. 200 mm	LT dia. 300 mm	Compat. w. handle length	Туре
		[pieces]	[mm]	[kg]	[mm]	[mm]	[mm]					[mm]	
			85x200	3.4	103	400	-	✓	-	-	-	all	DSF-FL2-2L/85x200/NBR-400
				4.6	103	400	-	✓	✓	-	-	all	DSF-FL2-2L/110x300/NBR-400
	-		110x300	5.7	103	800	-	✓	✓	-	-	all	DSF-FL2-2L/110x300/NBR-800
$\bigcirc$	PH	2		6.9	103	1,200	-	✓	✓	-	-	all	DSF-FL2-2L/110x300/NBR-1200
~	10			5.7	103	400	-	✓	✓	✓	-	all	DSF-FL2-2L/200x300/NBR-400
			200x300	6.8	103	800	-	✓	✓	✓	-	all	DSF-FL2-2L/200x300/NBR-800
				7.9	103	1,200	-	✓	✓	✓	-	all	DSF-FL2-2L/200x300/NBR-1200
				10.5	192	800	400	✓	✓	-	-	250	FSF-4L/85x200/NBR-800/400-250
				11.4	192	800	400	✓	✓	-	-	500	FSF-4L/85x200/NBR-800/400-500
				12.5	192	800	400	✓	✓	-	-	750	FSF-4L/85x200/NBR-800/400-750
			85x200	14.4	192	1,200	800	✓	✓	-	-	500	FSF-4L/85x200/NBR-1200/800-500
				15.3	192	1,200	800	✓	✓	-	-	750	FSF-4L/85x200/NBR-1200/800-750
				15.9	192	1,600	800	✓	✓	-	-	500	FSF-4L/85x200/NBR-1200/800-500
				16.8	192	1,600	800	✓	✓	-	-	750	FSF-4L/85x200/NBR-1600/800-750
				12.7	192	800	400	✓	✓	✓	-	250	FSF-4L/110x300/NBR-800/400-250
~				13.6	192	800	400	✓	✓	✓	-	500	FSF-4L/110x300/NBR-800/400-500
SP				14.5	192	800	400	✓	✓	✓	-	750	FSF-4L/110x300/NBR-800/400-750
~				16.5	192	1,200	800	✓	✓	✓	-	500	FSF-4L/110x300/NBR-1200/800-500
<b></b>	2	4	110x300	17.5	192	1,200	800	✓	<b>√</b>	✓	-	750	FSF-4L/110x300/NBR-1200/800-750
~		4		18.0	192	1,600	800	✓	✓	✓		500	FSF-4L/110x300/NBR-1600/800-500
$\Rightarrow$				19.1	192	1,600	800	✓	✓	✓		750	FSF-4L/110x300/NBR-1600/800-750
												1.000	FSF-4L/110x300/NBR-1600/800-
				20.0	192	1,600	800	✓	✓	✓	-	1,000	1000
				14.8	192	800	400	✓	✓	✓	✓	250	FSF-4L/200x300/NBR-800/400-250
				15.7	192	800	400	✓	✓	✓	✓	500	FSF-4L/200x300/NBR-800/400-500
				16.6	192	800	400	✓	✓	✓	✓	750	FSF-4L/200x300/NBR-800/400-750
				18.6	192	1,200	800	✓	✓	✓	✓	500	FSF-4L/200x300/NBR-1200/800-500
			200x300	19.6	192	1,200	800	✓	✓	✓	✓	750	FSF-4L/200x300/NBR-1200/800-750
				20.1	192	1,600	800	✓	✓	✓	✓	500	FSF-4L/200x300/NBR-1600/800-500
				21.1	192	1,600	800	✓	✓	✓	✓	750	FSF-4L/200x300/NBR-1600/800-750
				22.0	192	1,600	800	✓	✓	✓	✓	1,000	FSF-4L/200x300/NBR-1600/800- 1000
	وك	1	395x210	3.4	131	-	-	✓	✓	-	-	all	BSF-FL2-1M/395x210/SW-KU
			Ø 210	1.9	58	-	-	✓	-	-	-	all	MSF-FL2-1T/210/EPDM
	(15)		Ø 270	2.5	58	-	-	✓	✓	-	-	all	MSF-FL2-1T/270/EPDM
$\exists$		1	Ø 350	3.5	58	-	-	✓	✓	✓	-	all	MSF-FL2-1T/350/EPDM
			Ø 450	8.2	58	-	-	✓	✓	✓	✓	all	MSF-FL2-1T/450/EPDM
	9	-	-	2.1	195	-	-	<b>√</b>	✓	✓	-	all	HSF-FL2



# FORCE-LIFT | 2 ErgoPlus: ADVANTAGES



- Maximum ergonomics: The FORCE-LIFT | 2 ErgoPlus achieves maximum ergonomics at both extremely high and low working heights thanks to its special, dynamic angled operating handle.
- Absolute all-rounder: Whether cardboard boxes, bags, canisters, barrels or even flat goods, such as OSB panels or steel sheets, the integrated quick-change coupling means that almost anything can be lifted with just one device.
- Lift heavy loads with both hands for optimal safety: The FORCE-LIFT | 2 ErgoPlus enables users to lift loads of up to 75 kg.
- Intuitive functionality of the operating handle for quick familiarisation of the user. The operator can learn how to use the device within a very short time.
- Maximum flexibility and optimal adaptation to working conditions and lifting goods thanks to the modular design of the lifting unit and suction pad
- Robust design: The housing combines lightness with high robustness and is therefore extremely resistant to external influences.

- Extremely comprehensive equipment with the basic product including quick-change coupling, motor protection switch (protects the vacuum generator from winding damage) and integrated quick-release function (uncoupling function)
- Suctioned lifting goods can be parked in different positions due to the innovative valve technology
- Considerable increase in productivity and efficiency thanks to its lightness, robustness and high performance

Horizontal





Cardboard



500 picks/h



# **Dimension drawing**

### **Product data**

Horizontal load capacity*	Unladen weight	Lifting tube dia. D	Handle length	Max. stroke Z	Mounting height EH	Vacuum generator	Suction volume	Item code
[kg]	[kg]	[mm]	[mm]	[mm]	[mm]		[m³/h]	
30	23	120	500 + 800	1,960	3,231	Vacuum blower	195	FLEP-30-5080-SV400/120/2800
60	27.3	160	500 + 800	1,960	3,231	Vacuum blower	195	FLEP-60-5080-SV400/160/2800

<sup>\*</sup>Depending on the configuration and porosity, the load capacity may be reduced. The load capacity is reduced by the weight of the suction foot.

### **Optional configuration / Accessories**

	Designation	Description
Ø	Sound insulation cover for vacuum generator	The sound/noise level of the vacuum generator is significantly reduced by the sound insulation cover.
	Radio remote control for blower	The vacuum generator can be switched on and off via a radio remote control.
<b>-</b> (	Wall bracket for vacuum generator	The vacuum generator can be mounted on the wall via a steel structure using a wall bracket.

# FORCE-LIFT | 2 ErgoPlus




















500 picks/h


Cardboard

Find more information at www.aero-lift.de/en

### **Suction feet**

Transport (	goods	No. of suction pl.	Suction pl. dim.	Unlad. weight	Tot. height	Main cross beam leng.	Cross beam leng.	LT dia. 120 mm	LT dia. 160 mm	Compat. w. handle length	Туре
		[pieces]	[mm]	[kg]	[mm]	[mm]				[mm]	
			85x200	3.4	103	400	-	✓	-	all	DSF-FL2-2L/85x200/NBR-400
$\Diamond$	09	2	_	4.6	103	400	-	✓	✓	all	DSF-FL2-2L/110x300/NBR-400
$\Psi$	1.0	2	110x300	5.7	103	800	-	✓	✓	all	DSF-FL2-2L/110x300/NBR-800
<a> -</a>				6.9	103	1200	-	✓	✓	all	DSF-FL2-2L/110x300/NBR-1200
<b>*</b>			_	10.5	192	800	400	✓	✓	250	FSF-4L/85x200/NBR-800/400-250
<b>A</b>			_	11.4	192	800	400	✓	✓	500	FSF-4L/85x200/NBR-800/400-500
~				12.5	192	800	400	✓	✓	750	FSF-4L/85x200/NBR-800/400-750
	4	4	85x200	14.4	192	1200	800	✓	✓	500	FSF-4L/85x200/NBR-1200/800-500
	4			15.3	192	1200	800	✓	✓	750	FSF-4L/85x200/NBR-1200/800-750
				15.9	192	1600	800	✓	✓	500	FSF-4L/85x200/NBR-1600/800-500
				16.8	192	1600	800	✓	✓	750	FSF-4L/85x200/NBR-1600/800-750
		1	395x210	3.4	131	-	-	✓	✓	all	BSF-FL2-1M/395x210/SW-KU
	(4.)	1	Ø 210	1.9	58	-	-	✓	-	all	MSF-FL2-1T/210/EPDM
			Ø 270	2.5	58	-	-	✓	✓	all	MSF-FL2-1T/270/EPDM
	3	-	-	2.1	195	-	-	✓	✓	all	HSF-FL2







Material/lifting goods















Barrels Metal sheets Plastics

Panels

# LIFTING DEVICES FOR SHEET METAL/ PLASTICS

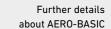


- Guaranteed work and operator safety thanks to the generously dimensioned vacuum reservoir with an intelligent warning device
- Maximum durability thanks to robust welded steel construction of frame and hot-dip galvanised crossbars
- Damage-free and gentle transportation due to the outstanding-quality full elastomer seals with an extremely long service life
- Unique versatility of the modular basic system, which can be individually expanded with additional options
- **No downtime** thanks to the integrated motor protection switch, which protects the vacuum generator from winding damage.
- Short set-up times for different transport good dimensions because of suction plates that can be individually locked in place using manual slide valves (already included in the basic package)

- Low operating costs thanks to the energy-efficient vacuum generator and optional pump control module, which perfectly regulates the activity of the vacuum generator.
- Quick and easy maintenance: The intelligent suction plate concept enables worn suction seals to be replaced in seconds with virtually no tools.







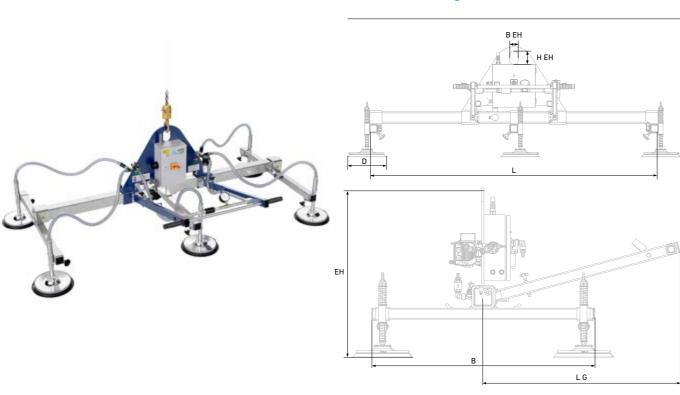


< 2,000 kg

Horizontal

**Plastics** Panels

### **Dimension drawing**




### **Product data**

Load capacity	No. of suc- tion pl.	No. of cross beams	Suction pl. dim.	Main cross beam leng.	Cross beam leng.	Handle length	Mounting eye height/width	Mounting height	Item code
			D	L	В	LG	Н ЕН/В ЕН	EH	
[kg]	[pieces]	[pieces]	[mm]	[mm]	[mm]	[mm]	[mm]	[mm]	
150	4	2	170	2,000	1,000	850 - 1,250	92×60	690	AE 150/4R/2000
150	6	3	120	2,000	1,000	850 - 1,250	92×60	690	AE 150/6R/2000
	4	2	210	2,000	1,000	850 - 1,250	92×60	730	AE 400/4R/2000
400	6	3	170	2,000	1,000	850 - 1,250	92×60	690	AE 400/6R/2000
	8	4	170	2,000	1,000	850 - 1,250	92 x 60	690	AE 400/8R/2000
	4	2	270	2,000	1,000	850-1,250	92 x 60	740	AE 600/4R/2000
600	6	3	210	2,000	1,000	850-1,250	92 x 60	740	AE 600/6R/2000
	8	4	210	2,000	1,000	850-1,250	92 x 60	740	AE 600/8R/2000
000	6	3	270	2,000	1,000	850 - 1,250	92×60	740	AE 900/6R/2000
900	8	4	270	2,000	1,000	850-1,250	92×60	740	AE 900/8R/2000
1.000	6	3	270	2,000	1,000	860 - 1,260	120 x 80	860	AE 1000/6R/2000
1,000	8	4	270	2,000	1,000	860-1,260	120 x 80	860	AE 1000/8R/2000
	6	3	350	3,000	1,000	860-1,260	120 x 80	870	AE 1500/6R/3000
1,500	8	4	350	3,000	1,000	860-1,260	120×80	870	AE 1500/8R/3000
	10	5	270	3,000	1,000	860-1,260	120 x 80	860	AE 1500/10R/3000
2,000	8	4	350	3,000	1,000	860-1,260	120×80	870	AE 2000/8R/3000

### **Optional configuration / Accessories**

	Designation	Item code suffix	Description
<b>%</b>	Ecomatic & Safety	-ES	Clearly visible red and green LED lights indicate that the vacuum lifter is ready for use. The Ecomatic pump control module regulates the activity level of the vacuum pump. Depending on the frequency and use of the device, power consumption can be reduced by up to 70%.
<u>_P</u>	Park & Move	-PR	Support feet mounted directly on the device. The height can be varied using a locking bolt. Castors are also used to transport the system.
$\Diamond$	Hydro	-НҮ	A water separator protects the vacuum pump from moisture and dirt.
77	Stacking*	-HE	This module consists of an operating handle that can be adjusted to the operator's position or working height using a Bowden cable. The operating handle can be angled in various stages halfway along its length.
北平	Chain hoist connection	-CH	As an option, the vacuum lifting device can be configured with a spiral cable and a Harting connector instead of a CEE connector. This enables the vacuum lifter to be powered directly at the chain hoist and prevents cables from getting in the way in the working area.
c:=::ɔ	3.0-metre main cross beam**	E.g. "AE 600/6R/ <b>3000</b> "	Extension of the main cross beam to 3.0 m to compensate for the overhang at both ends when lifting extra-large sized sheet metal
Ī	Holding bag for crane control pendant	-	Adaptation option for the crane control pendant on the device
夏	5 m cable drum	-	Optional cable drum (5 m) for indoor use
<u>\$</u>	10 m cable drum	-	Optional cable drum (10 m) for indoor use

<sup>\*</sup> Only for devices with a load capacity of up to 600 kg (for load capacities over 600 kg on request)
\*\* Only for devices with six or more suction plates



- Integration of crane control directly on the control panel possible thanks to optional harmonisation between the chain hoist and the device
- Suction and release function via a push button on a modern control panel
- Maximum process reliability combined with first-class aesthetics due to its housing made of unbreakable plastic with an aluminium brushed look and hot-dip galvanised steel crossbars
- Damage-free and gentle transportation thanks to the outstanding-quality full elastomer seals with an extremely long service life
- Unrivalled versatility of the modular basic system, which can be individually expanded with additional options
- Maximum energy efficiency and therefore low operating costs because of the integrated pump control module, which ensures intelligent regulation of the vacuum generator.
- Guaranteed work and operator safety thanks to the generously dimensioned vacuum reservoir with an intelligent warning device

- Real-time display of the vacuum level thanks to LED lights, which provide information about the operational readiness of the system.
- Short set-up times for different transport good dimensions due to suction plates that can be individually locked in place using manual slide valves (already included in the basic package)
- Quick and easy maintenance: The intelligent suction plate concept enables worn suction seals to be replaced in seconds with virtually no tools.

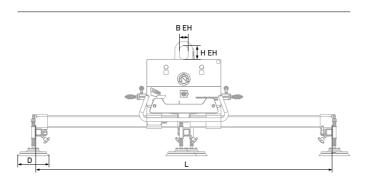
Material/lifting goods

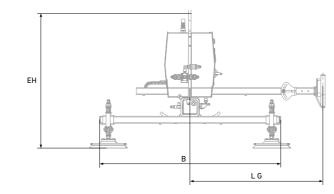
< 1,000 kg

Horizontal

**Plastics** Panels

### **Dimension drawing**





### **Product data**

Load capacity	Number of suction pl.	No. of cross beams	Suction plate dia.	Main cross beam leng.	Cross beam leng.	Handle length	Mounting eye height/width	Mounting height	Item code
			D	L	В	LG	H EH/B EH	EH	
[kg]	[pieces]	[pieces]	[mm]	[mm]	[mm]	[mm]	[mm]	[mm]	
150	4	2	170	2,000	1,000	545-945	92 x 60	730	AE-ADVANCE 150/4R/2000
150	6	3	120	2,000	1,000	545-945	92 x 60	730	AE-ADVANCE 150/6R/2000
	4	2	210	2,000	1,000	545-945	92 x 60	750	AE-ADVANCE 400/4R/2000
400	6	3	170	2,000	1,000	545-945	92 x 60	730	AE-ADVANCE 400/6R/2000
	8	4	170	2,000	1,000	545-945	92 x 60	730	AE-ADVANCE 400/8R/2000
	4	2	270	2,000	1,000	545-945	92 x 60	750	AE-ADVANCE 600/4R/2000
600	6	3	210	2,000	1,000	545-945	92 x 60	750	AE-ADVANCE 600/6R/2000
	8	4	210	2,000	1,000	545-945	92 x 60	750	AE-ADVANCE 600/8R/2000
000	6	3	270	2,000	1,000	545-945	92 x 60	750	AE-ADVANCE 900/6R/2000
900	8	4	270	2,000	1,000	545-945	92 x 60	770	AE-ADVANCE 900/8R/2000
1 000	6	3	270	2,000	1,000	545-945	92 x 60	770	AE-ADVANCE 1000/6R/2000
1,000	8	4	270	2,000	1,000	545-945	92 x 60	770	AE-ADVANCE 1000/8R/2000

### **Optional configuration / Accessories**

	Designation	Item code suffix	Description
+1+	Comfort	-CF	Integration of the crane or chain hoist control (up and down) in the control panel
	Hydro	-НҮ	A water separator protects the vacuum pump from moisture and dirt.
c:=:::	3.0-metre main cross beam"	E.g. "AE ADVANCE 600/6R/ <b>3000</b> "	Extension of the main cross beam to 3.0 m to compensate for the overhang at both ends when lifting extra-large sized sheet metal
<u>_P</u>	Park & Move	-PR	Support feet mounted directly on the device. The height can be varied using a locking bolt. Castors are also used to transport the system.
Ī	Holding bag for crane control pendant <sup></sup>	-	Adaptation option for the crane control pendant on the device
夏	5 m cable drum <sup></sup>	-	Optional cable drum (5 m) for indoor use
夏	10 m cable drum <sup></sup>	-	Optional cable drum (10 m) for indoor use

<sup>\*</sup> Only in conjunction with the AERO-LIFT chain hoist \*\* Only for devices with six or more suction plates \*\*\* Only in the basic version (without -CF)



- Use-dependent/battery-powered version with a guaranteed long battery life and short charging cycles. The battery status can be seen at all times on the battery indicator.
- Maximum battery runtimes thanks to the integrated pump control module, which ensures intelligent regulation of the vacuum generator. (The pump is switched to stand-by mode as soon as the operating vacuum is generated).
- Real-time display of the vacuum level due to LED lights, which provide information about the operational readiness of the system.
- Damage-free and gentle transportation thanks to the outstanding-quality full elastomer seals with an extremely long service life
- Maximum process reliability thanks to the robust welded steel construction of the frame and crossbars
- Unrivalled versatility of the modular basic system, which can be individually expanded with additional options

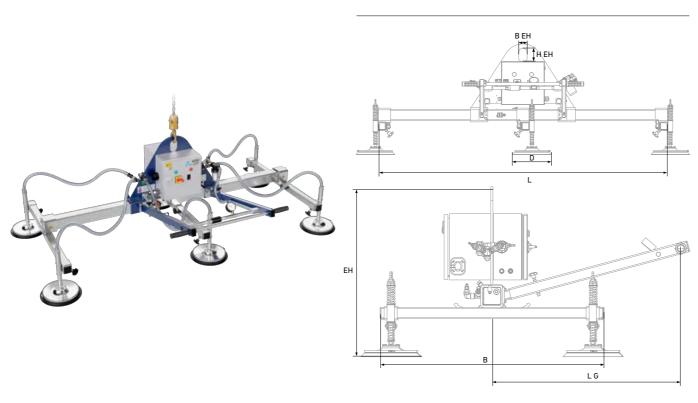
- Guaranteed work and operator safety thanks to the generously dimensioned vacuum reservoir with an intelligent warning device
- Short set-up times for different transport good dimensions because of suction plates that can be individually locked in place using manual slide valves (already included in the basic package)
- Quick and easy maintenance: The intelligent suction plate concept enables worn suction seals to be replaced in seconds with virtually no tools.

< 1,000 kg

up to 150 picks/battery

**Plastics** Panels

### **Dimension drawing**




### **Product data**

Load capacity	Number of suction pl.	No. of cross beams	Suction plate dia.	Main cross beam leng.	Cross beam leng.	Handle length	Mounting eye height/width	Mounting height	Item code
			D	L	В	LG	Н ЕН/В ЕН	EH	
[kg]	[pieces]	[pieces]	[mm]	[mm]	[mm]	[mm]	[mm]	[mm]	
150	4	2	170	2,000	1,000	850 - 1,250	92×60	690	AE-INDEPEND 150/4R/2000
150	6	3	120	2,000	1,000	850 - 1,250	92×60	690	AE-INDEPEND 150/6R/2000
400	4	2	210	2,000	1,000	850 - 1,250	92×60	730	AE-INDEPEND 400/4R/2000
400	6	3	170	2,000	1,000	850 - 1,250	92×60	690	AE-INDEPEND 400/6R/2000
400	8	4	170	2,000	1,000	850 - 1,250	92×60	690	AE-INDEPEND 400/8R/2000
600	4	2	270	2,000	1,000	850 - 1,250	92×60	740	AE-INDEPEND 600/4R/2000
600	6	3	210	2,000	1,000	850 - 1,250	92×60	740	AE-INDEPEND 600/6R/2000
600	8	4	210	2,000	1,000	850 - 1,250	92×60	740	AE-INDEPEND 600/8R/2000
900	6	3	270	2,000	1,000	850 - 1,250	92×60	740	AE-INDEPEND 900/6R/2000
900	8	4	270	2,000	1,000	850 - 1,250	92×60	740	AE-INDEPEND 900/8R/2000
1,000	6	3	270	2,000	1,000	860 - 1,260	120 x 80	860	AE-INDEPEND 1000/6R/2000
1,000	8	4	270	2,000	1,000	860 - 1,260	120×80	860	AE-INDEPEND 1000/8R/2000

### **Optional configuration / Accessories**

	Designation	Item code suffix	Description
<u>_</u> P	Park & Move	-PR	Support feet mounted directly on the device. The height can be varied using a locking bolt. Castors are also used to transport the system.
$\Diamond$	Hydro	-HY	A water separator protects the vacuum pump from moisture and dirt.
11	Stacking*	-HE	This module consists of an operating handle that can be adjusted to the operator's position or working height using a Bowden cable. The operating handle can be angled in various stages halfway along its length.
c::=::>	3.0-metre main cross beam**	E.g. "AE INDEPEND 600/6R/ <b>3000</b> "	Extension of the main cross beam to 3.0 m to compensate for the overhang at both ends when lifting extra-large sized sheet metal
Ĭij	Holding bag for crane control pendant	-	Adaptation option for the crane control pendant on the device

 $<sup>^{\</sup>star}$  Only for devices with a load capacity of up to 600 kg (for load capacities over 600 kg on request)  $^{\star\star}$  Only for devices with six or more suction plates



- Self-sufficient power pack: Can be adapted to almost any forklift from well-known manufacturers thanks to the universally adjustable forklift pockets
- Maximum versatility as it can be used on both crane hooks and forklift pockets
- Convenient operation from the driver's cab as the suction and release process can be controlled by the forklift driver via a remote control panel.
- Compact design to maximise the driver's field of
- Real-time display of the vacuum level thanks to the large all-round lights, which provide information on the operational readiness of the system.
- Network-independent/battery-powered version with a guaranteed long battery life and short charging cycles. The battery status can be seen at all times on the battery indicator.
- Battery-saving and performance-maximising operation due to the intelligent pump control, which regulates the activity level of the vacuum pump (already included in the basic package).
- Protection against moisture and dirt thanks to the integrated water separator

- Damage-free and gentle transportation thanks to the outstanding-quality full elastomer seals with an extremely long service life
- Maximum process reliability because of the robust welded steel construction of the frame and crossbars
- Guaranteed work and operator safety thanks to the generously dimensioned vacuum reservoir with an intelligent warning device
- Short set-up times for different transport good dimensions due to suction plates that can be individually locked in place using manual slide valves (already included in the basic package)
- Quick and easy maintenance: The intelligent suction plate concept enables worn suction seals to be replaced in seconds with virtually no tools.





Panels

< 2,000 kg

up to 150 picks/battery charge

Horizontal pick

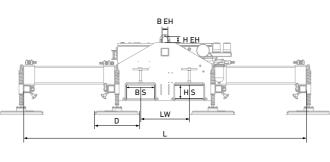
Metal sheets

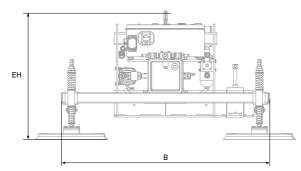
Material/lifting goods

Plastics

### **Dimension drawing**







### **Product data**

Load capacity	No. of suction pl.	Number of cross beams	Suction plate dia.	Main cross beam leng.	Cross beam leng.	Forklift pocket width	Forklift pocket height	Mounting eye height/ width	Mounting height	Forklift pocket clear width	Item code
			D	L	В	BS	HS	H EH/B EH	EH	LW	
[kg]	[pieces]	[pieces]	[mm]	[mm]	[mm]	[mm]	[mm]	[mm]	[mm]	[mm]	
150	4	2	170	2,000	1,000	220	100	53x56	545	380	AE-SELECT 150/4R/2000
100	4	2	210	2,000	1,000	220	100	53x56	590	380	AE-SELECT 400/4R/2000
400	8	4	170	2,000	1,000	220	100	53x56	545	380	AE-SELECT 400/8R/2000
//00	4	2	270	2,000	1,000	220	100	53x56	595	380	AE-SELECT 600/4R/2000
600	8	4	210	2,000	1,000	220	100	53x56	595	380	AE-SELECT 600/8R/2000
900	8	4	270	2,000	1,000	220	100	53x56	595	380	AE-SELECT 900/8R/2000
1,000	8	4	270	2,000	1,000	220	100	53x56	595	380	AE-SELECT 1000/8R/2000
1,500	8	4	350	3,000	1,000	220	100	53x56	610	380	AE-SELECT 1500/8R/3000
2,000	8	4	350	3,000	1,000	220	100	53x56	610	380	AE-SELECT 2000/8R/3000

### **Optional configuration / Accessories**

	Designation	Item code suffix	Description
c:=::>	3.0-metre main cross beam*	E.g. "AE SELECT 600/8R/ <b>3000</b> "	Extension of the main cross beam to 3.0 m to compensate for the overhang at both ends when lifting extra-large sized sheet metal

<sup>\*</sup> Only for devices with eight suction plates

## AERO-90°: ADVANTAGES



- Stepless, smooth swivelling from 0°-90° thanks to the electric linear drive
- Damage-free and gentle transportation thanks to the outstanding quality full elastomer seals with an extremely long service life
- Maximum process reliability due to the robust welded steel construction of the frame and crossbars
- Unrivalled versatility of the modular basic system, which can be individually expanded with additional options
- **No downtime** because of the integrated motor protection switch, which protects the vacuum generator from winding damage.
- Guaranteed work and operator safety thanks to the generously dimensioned vacuum reservoir with an intelligent warning device

- Short set-up times for different transport good dimensions thanks to suction plates that can be individually locked in place using manual slide valves (already included in the basic package)
- Low operating costs thanks to the energy-efficient vacuum generator and optional pump control module, which perfectly regulates the activity of the vacuum generator.
- Quick and easy maintenance: The intelligent suction plate concept enables worn suction seals to be replaced in seconds with virtually no tools.

AERO LIFT



Panels

< 1,000 kg

rizontal

t,

Swivelling

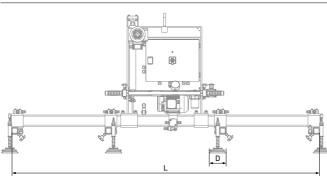
Horizontal Vertical pick pick

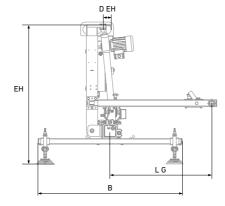
Meta sheet

Plastics

### Dimension drawing







### **Product data**

Load capacity	No. of suction pl.	Number of cross beams	Suction plate dia.	Main cross beam leng.	Cross beam leng.	Handle length	Mounting eye dia.	Mounting height	Item code
			D	L	В	LG	D EH	EH	
[kg]	[pieces]	[pieces]	[mm]	[mm]	[mm]	[mm]	[mm]	[mm]	
405	4	2	170	2,000	1,000	713	60	1,100	AE-90° 125/4R/2000
125	8	4	120	2,000	1,000	713	60	1,100	AE-90° 125/8R/2000
250	4	2	270	2,000	1,000	713	60	1,100	AE-90° 250/4R/2000
250	8	4	170	2,000	1,000	713	60	1,100	AE-90° 250/8R/2000
F00	4	2	350	2,000	1,000	713	60	1,100	AE-90° 500/4R/2000
500	8	4	270	2,000	1,000	713	60	1,100	AE-90° 500/8R/2000
1,000	8	4	350	2,000	1,000	703	60	1,240	AE-90° 1000/8R/2000

### **Optional configuration / Accessories**

	Designation	Item code suffix	Description
<b>%</b>	Ecomatic & Safety	-ES	Clearly visible red and green LED lights indicate that the vacuum lifter is ready for use. The Ecomatic pump control module regulates the activity level of the vacuum pump. Depending on the frequency and use of the device, power consumption can be reduced by up to 70%.
	Hydro	-НҮ	A water separator protects the vacuum pump from moisture and dirt.
***	Chain hoist connection	-СН	As an option, the vacuum lifting device can be configured with a spiral cable and a Harting connector. This enables the vacuum lifter to be powered directly at the chain hoist and prevents cables from getting in the way in the working area.
c::=::>	3.0-metre main cross beam*	E.g. "AE-90° 600/8R/ <b>3000</b> "	Extension of the main cross beam to 3.0 m to compensate for the overhang at both ends when lifting extra-large sized sheet metal
Ī	Holding bag for crane control pendant	-	Adaptation option for the crane control pendant on the device
葛	5 m cable drum	-	Optional cable drum (5 m) for indoor use
夏	10 m cable drum	-	Optional cable drum (10 m) for indoor use

<sup>\*</sup> Only for devices with eight suction plates

Find more information at www.aero-lift.de/en

\_\_ (



- Stepless, smooth turning/swivelling from 0°-180° thanks to the electric swivel drive
- Damage-free and gentle transportation thanks to the outstanding-quality full elastomer seals with an extremely long service life
- Maximum process reliability due to the robust welded steel construction of the frame and crossbars
- Unrivalled versatility of the modular basic system, which can be individually expanded with additional options
- **No downtime** thanks to the integrated motor protection switch, which protects the vacuum generator from winding damage.
- Guaranteed work and operator safety because of the generously dimensioned vacuum reservoir with an intelligent warning device

- Short set-up times for different transport good dimensions thanks to suction plates that can be individually locked in place using manual slide valves (already included in the basic package)
- Low operating costs due to the energy-efficient vacuum generator and optional pump control module, which perfectly regulates the activity of the vacuum generator.
- Quick and easy maintenance: The intelligent suction plate concept enables worn suction seals to be replaced in seconds with virtually no tools.

< 250 kg







Horizontal

Vertical

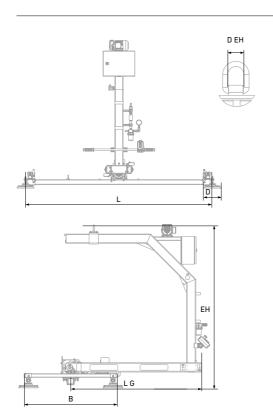
Swivelling

Turning

**Plastics** 

### **Dimension drawing**





### **Product data**

Load capacity	No. of suction pl.	Number of cross beams	Suction plate dia.	Main cross beam leng.	Cross beam leng.	Handle length	Mounting eye size	Mounting height	Item code
			D	L	В	LG	D EH	EH	
[kg]	[pieces]	[pieces]	[mm]	[mm]	[mm]	[mm]	[mm]	[mm]	
125	4	2	170	2,000	1,000	1,400	39 x 44	1,835	AE-180° 125/4R/2000
125	8	4	120	2,000	1,000	1,400	39 x 44	1,835	AE-180° 125/8R/2000
250	4	2	270	2,000	1,000	1,400	39 x 44	1,835	AE-180° 250/4R/2000
250	8	4	170	2,000	1,000	1,400	39 x 44	1,835	AE-180° 250/8R/2000

### **Optional configuration / Accessories**

Panels

	Designation	Item code suffix	Description
<b>\$</b>	Ecomatic & Safety	-ES	Clearly visible red and green LED lights indicate that the vacuum lifter is ready for use. The Ecomatic pump control module regulates the activity level of the vacuum pump. Depending on the frequency and use of the device, power consumption can be reduced by up to 70%.
	Hydro	-HY	A water separator protects the vacuum pump from moisture and dirt.
去去	Chain hoist connection	-СН	As an option, the vacuum lifting device can be configured with a spiral cable and a Harting connector. This enables the vacuum lifter to be powered directly at the chain hoist and prevents cables from getting in the way in the working area.
c:=:::	3.0-metre main cross beam*	E.g. "AE-180° 600/8R/ <b>3000</b> "	Extension of the main cross beam to 3.0 m to compensate for the overhang at both ends when lifting extra-large sized sheet metal
Ī	Holding bag for crane control pendant	-	Adaptation option for the crane control pendant on the device
葛	5 m cable drum	-	Optional cable drum (5 m) for indoor use
夏	10 m cable drum	-	Optional cable drum (10 m) for indoor use

<sup>\*</sup> Only for devices with eight suction plates



- Compact, handy and yet extremely hard-wearing design: A high-quality aluminium housing accommodates all the components that need to be protected from external influences.
- **Versatile** thanks to the two suspension eyes that enable horizontal and vertical mounting and movement.
- Convenient handling due to the lightweight design that allows users to transport and set down the device by hand.
- Intuitive, self-explanatory operation
- Customisable to individual requirements through the use of different sealing materials
- Guaranteed occupational health and safety compared to self-priming devices: The battery operation ensures that the vacuum is maintained for several minutes by pumping. In addition, the integrated warning device alerts the operator in good time in the event of a vacuum loss.

- Highest energy efficiency and maximally optimised battery life because of the integrated "Ecomatic" pump control module, which regulates the vacuum level of the vacuum generator.
- Real-time display of the vacuum level thanks to LED lights, which provide information about the operational readiness of the system.









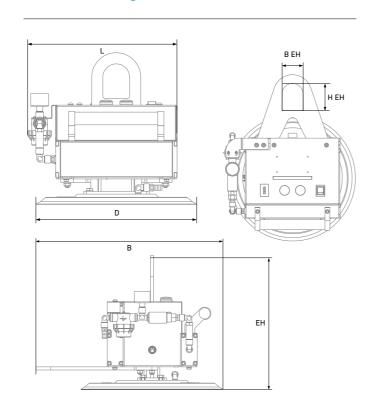
< 250 kg

up to 150 picks/battery

Barrels

Plastics Glass Panels

### **Dimension drawing**





### **Product data**

Horizontal load capacity	Vertical load capacity	Unladen weight	Suction plate dia.	Total length	Total width	Mounting eye height/width	Mounting height	Item code
			D	L	В	H EH/B EH	EH	
[kg]	[kg]	[kg]	[mm]	[mm]	[mm]	[mm]	[mm]	
90	45	18	245	330	420	78×60	350	AE-CUBE 90/1M
135	67.5	19	270	330	420	78 x 60	350	AE-CUBE 135/1R
145	72.5	20	300	330	420	78×60	350	AE-CUBE 145/1M
250	125	24	360	330	420	78 x 60	320	AE-CUBE 250/1G

### **Optional configuration / Accessories**

	Designation	Item code suffix	Description
*	Quick Change	-QC	Optional quick-change version for fast suction plate replacement









### Material/lifting goods





Porous panels

Timbers

# LIFTING DEVICES FOR WOOD



- Can handle any panel material, regardless of whether it is air-permeable or closed, e.g. MDF or OSB panels
- Perfect suction behaviour and an extremely long service life thanks to the unique sealing concept
- Stepless and smooth swivelling possible in addition to horizontal handling thanks to the optional 90° swivel gearbox
- Easy replacement and rotation (90°) of the suction plates due to the mechanical connection with the galvanised steel adapter plates
- Maximum process reliability thanks to the robust welded steel construction of the frame and crossbars
- Easy suction and releasing of heavy panels at the touch of a button on the control panel

Find more information at www.aero-lift.de/en

- Maximum user safety and an extremely long service life thanks to the powerful vacuum blower with overrunning flywheel mass
- **No downtime** because of the integrated motor protection switch, which protects the vacuum generator from winding damage.

moving limits

# AERO-PORO





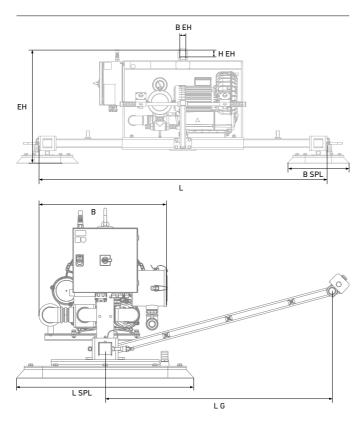
pick

Swivelling

panels

# Porous

### **Dimension drawing**



### **Product data**


Load capacity*	No. of suction pl.	Suction pl. length	Suction pl. width	Main cross beam leng.	Total width	Handle length	Mounting eye height/width	Mounting height	90° swivelling movement	Item code
		L SPL	B SPL	L	В	LG	H EH/B EH	EH		
[kg]	[pieces]	[pieces]	[mm]	[mm]	[mm]	[mm]	[mm]	[mm]		
300	1	820	420	1,000	1,050	720	48 x 42	766	-	AE-PORO 300/1L
600	2	820	420	2,000	1,050	720	48 x 42	763	-	AE-PORO 600/2L/2000
900	3	820	420	2,000	1,050	720	48 x 42	763	-	AE-PORO 900/3L/2000
300	2	820	420	2,000	932 - 1,697	850 - 1,700	Ø 60	699	✓	AE-PORO-90° 300/2L/2000
450	3	820	420	2,000	932 - 1,697	850 - 1,700	Ø 60	690	✓	AE-PORO-90° 450/3L/2000

### \* Depending on the porosity of the transport goods, the load capacity may be reduced.

moving limits

### **Optional configuration / Accessories**

	Designation	Item code suffix	Description
	Inlay panels for MDF	-FG	Thanks to the additional inlay panels, even fragile materials such as MDF boards can be lifted. The volume within the suction plate is reduced and thus the pressure exerted on the workpiece decreases.
基本	Chain hoist connection	-CH	As an option, the vacuum lifting device can be configured with a spiral cable and a Harting connector. This enables the vacuum lifter to be powered directly at the chain hoist and prevents cables from getting in the way in the working area.
<b>₽</b>	5 m cable drum	-	Optional cable drum (5 m) for indoor use
雹	10 m cable drum	-	Optional cable drum (10 m) for indoor use
Ī	Holding bag for crane control pendant	-	Adaptation option for the crane control pendant on the device



- Can handle long material up to 13 m in length, e.g. for glulam, solid structural timber and rough-sawn beams
- Optimally adapted to the working environment thanks to the selectable handle position (transversely and at the front)
- **High process accuracy** when placing the vacuum lifter on the transport goods thanks to the positioning aids on all suction plates
- Can handle beams with a width of 8 cm or more due to a specially designed suction plate concept with three vacuum chambers
- Maximum process reliability thanks to the robust welded steel construction of the frame and crossbars
- Unrivalled versatility of the modular basic system with an integrated water separator, which can be individually expanded with additional options

- Guaranteed work and operator safety because of the generously dimensioned vacuum reservoir with an intelligent warning device
- Quick and easy maintenance: The intelligent suction plate concept enables worn suction seals to be replaced in seconds without tools.

AERO

# AERO-TIMBER

< 600 kg

Horizontal

### Material/lifting goods

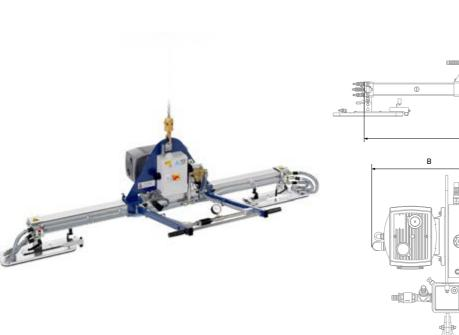


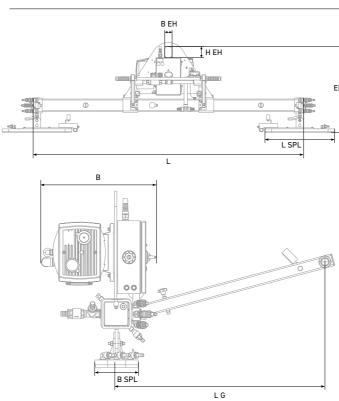
Further details about AERO-TIMBER



Timbers

### **Dimension drawing**






### **Product data**

Load capacity	No. of suction pl.	Suction pl. length	Suction pl. width	Main cross beam leng.	Total width	Handle length	Mounting eye height/ width	Mounting height	Handle version	Item code
		L SPL	B SPL	L	В	LG	H EH/B EH	EH		
[kg]	[pieces]	[pieces]	[mm]	[mm]	[mm]	[mm]	[mm]	[mm]		
300 —	2	560	180	2,000	350	1,500-2,000	92 x 60	724	front	AE-TIMBER 300/2M3K/2000-ST-HY
	2	560	180	2,000	480	900-1,280	92 x 60	724	horizontal	AE-TIMBER 300/2M3K/2000-HY
600 —	4	560	180	4,000	350	1,500-2,000	120 x 80	959	front	AE-TIMBER 600/4M3K/4000-ST-HY
	4	560	180	4,000	480	900-1,280	120 x 80	959	horizontal	AE-TIMBER 600/4M3K/4000-HY

### Optional configuration / Accessories

	Designation	Item code suffix	Description
<u>_P</u>	Park & Move	-PR	Support feet mounted directly on the device. The height can be varied using a locking bolt. Castors are also used to transport the system. The ideal feature for parking the system while it is not in use.
-HH-	Chain hoist connection	-СН	As an option, the vacuum lifting device can be configured with a spiral cable and a Harting connector. This enables the vacuum lifter to be powered directly at the chain hoist and prevents cables from getting in the way in the working area.
夏	5 m cable drum	-	Optional cable drum (5 m) for indoor use
夏	10 m cable drum	-	Optional cable drum (10 m) for indoor use
	Holding bag for crane control pendant	-	Adaptation option for the crane control pendant on the device



Material/lifting goods



Glass

# LIFTING DEVICES FOR GLASS



- Can handle smooth transport goods, such as glass and windows
- Excellent suction properties and increased friction coefficient in the vertical position thanks to the special AERO-LIFT glass suction plates with a low intrinsic volume and a special structure
- Centre of gravity compensation for different transport good weights due to the 3-hole suspension eye
- All of the suction plates can be switched on and off in a matter of seconds via manual slide valves and/or quick-change couplings
- Quick and tool-free conversion guaranteed thanks to plug-in connections that enable configuration with fewer or more suction plates. In addition, two of the four crossbars can be removed and adapted to different load sizes.
- Maximum compactness and optimised unladen weight of the device because the vacuum accumulator is integrated in the frame

- Rotation of the workpiece in the vertical direction by +/-90° and fixing every 90° by means of a Bowden cable
- **No downtime** because of the integrated motor protection switch, which protects the vacuum generator from winding damage.
- Quick and easy maintenance: The intelligent suction plate concept enables worn suction seals to be replaced in seconds with no tools.

moving limits

### **AERO-WINDOW**







< 500 kg

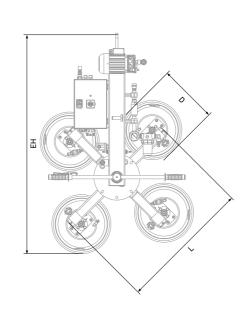
Rotating



Glass

Material/lifting goods

### **Dimension drawing**



### **Product data**

Load capacity	No. of suction pl.	Number of cross beams	Suction plate dia.	Cross beam leng. (max.)	Mounting eye dia.	Mounting height	Item code
			D	L		EH	
[kg]	[pieces]	[pieces]	[mm]	[mm]	[mm]	[mm]	
300	4	4	270	800	85	1,280	AE-WINDOW 300/4G
500	4	4	360	800	85	1,280	AE-WINDOW 500/4G

### **Optional configuration / Accessories**

	Designation	Item code suffix	Description
-1444-	Chain hoist connection	-CH	As an option, the vacuum lifting device can be configured with a spiral cable and a Harting connector. This enables the vacuum lifter to be powered directly at the chain hoist and prevents cables from getting in the way in the working area.



- The problem solver for glass in prefabricated house construction
- Excellent suction properties and increased friction coefficient in the vertical position thanks to the special AERO-LIFT glass suction plates with a low intrinsic volume and a special structure
- Can handle workpieces with a web offset of up to max. 13 cm due to the depth-adjustable suction plates
- Can avoid interfering contours, such as soffits or frames, thanks to the height-adjustable suspension points
- Easy transport of tall workpieces in an upright position because of the extra-long suspension frame
- Balanced load distribution thanks to the adjustable centre of gravity compensation on the suspension frame
- Safe storage option for vacuum lifters and attachments due to the transport rack included in the scope of delivery
- Possibility of handling smaller formats thanks to the additional shorter crane suspension

- Highest safety standards thanks to the integrated tandem vacuum reservoir mounted on both sides of the frame and the additional acoustic and visual warning signals
- Rotation of the workpiece in the vertical direction by +/-90° and fixing every 15° by means of a Bowden cable
- Quick and tool-free conversion guaranteed because of plug-in connections that enable configuration with fewer or more suction plates.
- Includes frame for safe transport
- **No downtime** thanks to the integrated motor protection switch, which protects the vacuum generator from winding damage.
- Quick and easy maintenance: The intelligent suction plate concept enables worn suction seals to be replaced in seconds with no tools.

### **AERO-VARIOWIN**







Rotating

Material/lifting goods



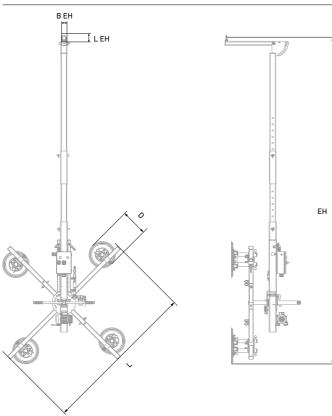
Further details about AERO-VARIOWIN



Glass

### **Dimension drawing**





### **Product data**

Load capacity	No. of suction pl.	Number of cross beams	Suction plate dia.	Cross beam leng. (max.)	Mounting eye width	Mounting eye length	Mounting height	Item code
			D	L	B EH	L EH	EH	
[kg]	[pieces]	[pieces]	[mm]	[mm]	[mm]	[mm]	[mm]	
250	4	2	270	1,625	25	36	3,280	AE-VARIOWIN 250/4G
500	4	2	360	2,110	25	36	4,580	AE-VARIOWIN 500/4G

### **Optional configuration / Accessories**

	Designation	Item code suffix	Description
+	Chain hoist connection	-СН	As an option, the vacuum lifting device can be configured with a spiral cable and a Harting connector. This enables the vacuum lifter to be powered directly at the chain hoist and prevents cables from getting in the way in the working area.



Material/lifting goods





Sandwich elements

Trapezoidal sheets

# LIFTING DEVICES FOR CLADDING (OUTDOOR)





- CLAD-BOY the original! Specially designed for use on construction sites: The CLAD-BOY is absolutely weatherproof, extremely resistant to impact and also impresses with its low unladen weight.
- Covers all tasks on the construction site thanks to the all-rounder suction plates, which can handle all types of sandwich elements and trapezoidal sheets for facades and roofs.
- Versatile and robust, suitable for both roof and wall mounting
- Maximum versatility and tool-free conversion due to the modular and pluggable, hot-dip galvanised main cross beams
- Long running and short charging times thanks to the battery-powered vacuum generator

- Up to 70 % longer battery life thanks to the Ecomatic pump control module included as standard, which ensures intelligent activity control measured by the vacuum level.
- Highest safety standards because of an audible and visual warning signal when the battery is low and/or the vacuum level drops
- 70-80 % longer service life than conventional products thanks to the tried-and-tested, quickly replaceable and UV-resistant suction plates
- Convenient transport and storage options for all attachments and the vacuum lifter thanks to the specially designed STORE-BOY XL storage unit, which also includes an equipment box for stowing all tube or suction plate components.

Trapezoidal

sheets

up to 150 Horizontal

Vertical pick

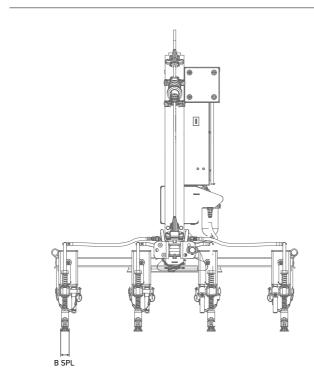
Swivelling

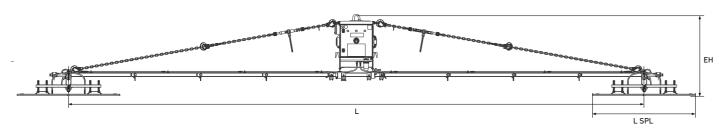
elements

< 500 kg

picks/battery

### **Dimension drawing**





#### **Product data**

Load ca	pacity	No. of suc- tion pl.		n plate nsions	Mounting height	Cross beam leng. (max.)	Max. trans- port goods length	Roof	Horizontal wall¹	Vertical wall <sup>2</sup>	Item code
horizontal	vertical		B SPL	L SPL	EH	L					
[kg]	[kg]	[pieces]	Width [mm]	Length [mm]	Height [mm]	[mm]	[mm]				
300	240	6	80	400	1,167	2,870	12,000	✓	✓	✓	CLAD-BOY 300/6L/2870
300	240	6	80	400	1,167	4,890	14,000	✓	(✓)	(✓)	CLAD-BOY 300/6L/4890
300	240	6	80	400	1,167	8,930	18,000	✓	(✓)	(✓)	CLAD-BOY 300/6L/8930
350	240	8	36	780	1,254	4,890	14,000	✓	(✓)	(✓)	CLAD-BOY 350/8L/4890
350	240	8	36	780	1,254	8,930	18,000	✓	(✓)	(✓)	CLAD-BOY 350/8L/8930
500	240	16	36	780	1,254	8,930	18,000	✓	(✓)	(✓)	CLAD-BOY 500/16L/8930

<sup>&</sup>lt;sup>1</sup> See option: SPLH-WH-CB-80x400 I <sup>2</sup> See option: SPLH-WV-CB-80x400

moving limits

### **Optional configuration / Accessories**

	Designation	Item code	Description
҈	STORE-BOY XL	SBXL-CB-1210x780	The add-on for smart, safe and affordable transport, can also be used as a mounting frame
<b>*</b>	Cross beam for roof and wall	KT-DW-90°	For installing panel elements with a higher angle of inclination
<u>*</u>	Suction plate holder for horizontal wall mounting*	SPLH-WH-CB-80x400	Recommended for cushioning
<b>&gt;</b> (	Suction plate holder for vertical wall mounting*	SPLH-WV-CB-80x400	Recommended for cushioning
<b></b>	Sponge rubber suction plate 80x600 mm	SPL-CB-80x600M	Compensates for higher structural unevenness (beading)
V	Protective covers for 80x400 mm suction plate	SUEZ-CB-80x400	Recommended for protecting the 80x400 mm suction plate during transport
V	Protective covers for 36x780 mm all-rounder suction plate	SUEZ-CB-36x780	Recommended for protecting the 36x780 mm suction plate during transport

 $<sup>^{\</sup>star}$  Only in combination with the 80x400 mm suction plate

### You can bring our previous CLAD-BOY versions up to date with the upgrade kit:

<b>₹</b>	Upgrade kit with 8 all-rounder suction plates	UK-CB-8L/36x780	Universal suction plate that covers every type of panel and installation.	
----------	---	-----------------	---	--

### CLAD-MAN: ADVANTAGES



- Big brother of the tried-and-tested CLAD-BOY with maximum load capacities of up to 800 kg. In addition, elements with a length of up to 26 m can be manoeuvred with ease.
- Versatile and robust: Suitable for both roof and wall mounting
- Maximum versatility and tool-free conversion thanks to the modular and pluggable, hot-dip galvanised main cross beams
- Specially designed for use on construction sites: Absolutely weather-resistant, extremely impact-resistant and low unladen weight
- Long running and short charging times due to the battery-powered vacuum generator
- Up to 70 % longer battery life thanks to the Ecomatic pump control module included as standard, which ensures intelligent activity control measured by the vacuum level.
- Highest safety standards because of an audible and visual warning signal when the battery is low and/or the vacuum level drops

- Convenient transport and storage options for all attachments and the vacuum lifter thanks to the specially designed STORE-MAN storage
- 70-80 % longer service life than conventional products thanks to the tried-and-tested, UV-resistant suction plates that can be replaced without tools
- Threefold safety due to the two-circuit system and double the load capacity of the overall system as well as the positive-locking belt securing. The two vacuum circuits work independently and protect each other against failure.
- Ideal seal for the respective application: Depending on the type and surface geometry of the transport good, users can freely chose between the sponge rubber or the extremely robust full elastomer seal.

### CLAD-MAN







pick



up to 150 picks/battery < 800 kg

Vertical Swivelling

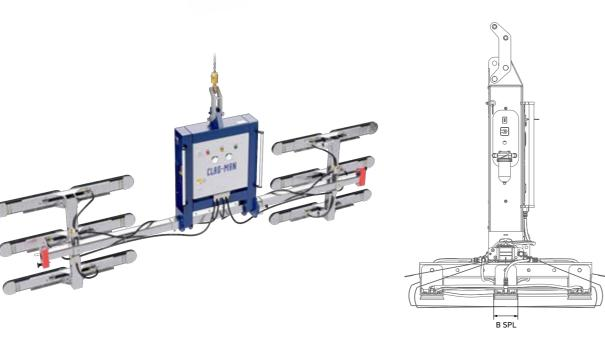
elements

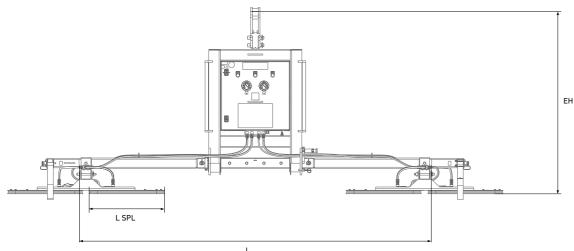
Material/lifting goods

Further details about CLAD-MAN



### **Dimension drawing**





### **Product data**

Load ca	pacity	No. of suc- tion pl.	Suctio dimer	n plate nsions	Mounting height	Cross beam length	Max. transport goods length	Roof	Horizontal wall	Vertical wall	Item code
horizontal	vertical		B SPL	L SPL	EH	L					
[kg]	[kg]	[pieces]	Width [mm]	Length [mm]	Height [mm]	[mm]	[mm]				
800	600	12	140	650	1,280	3,000	13,000	✓	✓	-	CLAD-MAN-D-800/12L/3000
600	400	8	140	650	1,280	4,000	14,000	✓	✓	-	CLAD-MAN-D-600/8L/4000
400	-	8	140	650	1,280	16,000	26,000	✓	-	-	CLAD-MAN-D-400/8L/16000
800	800	16	140	650	1,280	3,000	12,000	✓	✓	✓	CLAD-MAN-W-800/16L/3000

### **Optional configuration / Accessories**

Find more information at www.aero-lift.de/en

Trapezoidal

sheets

	Designation	Item code	Description
Ŷ	STORE-MAN	SM-CM-1440x750	The add-on for smart, safe and affordable transport
<b></b>	Sponge rubber suction plate 140x700 mm	SPL-CM-140x700M	Compensates for higher structural unevenness (beading)
$\overline{\forall}$	Protective covers for 140x700 mm suction plate	SUEZ-CM-140x700	Recommended for protecting the 140x700 mm suction plate during transport



## CRANES AND CHAIN HOISTS

Find more information at www.aero-lift.de/en

By combining vacuum lifting devices, cranes and chain hoists, we offer our customers a customised and complete handling system. Our services cover initial consultation and planning to the installation and commissioning of customised solutions.

With our many years of expertise, we are at your side throughout the entire process. We also offer the option of seamlessly integrating our solutions into existing infrastructures. We understand the complexity of production plants and are prepared to make adjustments to ensure that our technology fits perfectly into the existing environment.

#### **OUR CRANE SYSTEMS:**

- Column-mounted slewing jib cranes for mounting on hall floors (slewing range 270°)
- Wall-mounted slewing jib cranes for mounting on a wall or support (slewing range 180°)

Product series	Max. load capacity	Max. boom	Mounting	Suitable for tube lifters	Suitable for lifting devices for sheet metal/plastics, lifting devices for wood, lifting devices for glass
Aluminium column-mounted slewing jib crane	320 kg	6,000 mm	Chemical anchors, bon- ded anchors	✓	✓
Mobile aluminium co- lumn-mounted slewing jib crane	125 kg	6,000 mm	Base plate with forklift pockets	✓	<b>√</b>
Aluminium wall-mounted slewing jib crane	320 kg	6,000 mm	Wall bracket	✓	<b>√</b>
Steel column-mounted slewing jib crane	1,000 kg	6,000 mm	Bonded anchor	✓	<b>√</b>
Steel wall-mounted slewing jib crane	1,000 kg	6,000 mm	Wall bracket	✓	<b>√</b>

Alternative mounting types and other installation and Mounting heights are available on request.













We also offer suitable chain hoists with different load capacities for our lifting devices.

#### **PRODUCT OVERVIEW OF CHAIN HOISTS:**

Find more information at www.aero-lift.de/en

Load capacity	Main hoist speed	Fine hoist speed	Hook path	Control line length	Control cable length	Operating voltage
[kg]	[m/min]	[m/min]	[mm]	[mm]	[mm]	[V]
250	8	2	5,000	7,000	5,000	400
500	8	2	5,000	7,000	5,000	400
1,000	6	1.5	5,000	7,000	5,000	400

## AERO-LIFT VAKUUMTECHNIK GMBH

# Do you have further questions about our product portfolio or would you like to receive a specific quotation?

Regardless of the issue or industry, we have experts on our team for every problem who can show you the options for your specific challenge. We will be happy to work with you to analyse your entire value stream and determine the right handling solution for your company.

We can respond to inquiries from outside Germany thanks to our international partner network and we look forward to receiving your inquiry.



#### Please contact us:

sales@aero-lift.de or +49 (0) 7428 94514 11

## Do you need support for maintenance, service or repairs?

Regardless of whether you want to have your device serviced or simply need quick and pragmatic help, our expert service staff will assist you quickly at any time with their technical understanding.



#### Please contact us:

service@aero-lift.de or +49 (0) 7428 94514 56





### moving limits

### **AERO-LIFT Vakuumtechnik GmbH**

Turmstraße 1 72351 Geislingen-Binsdorf Germany Phone: +49 (0) 7428 94514 0 info@aero-lift.de www.aero-lift.de/en